Evidence of Performance

Airborne sound insulation of building components

Test Report No. 16-003401-PR01 (PB 8-H01-04-en-01)



Client

SAINT-GOBAIN POLSKA Sp. z.o.o. Oddział GLASSOLUTIONS

Szklanych Domów 1 42-530 Dabrowa Górnicza Poland

Product	Insulating glass unit
Designation	SGG Climaplus (no. 31121426)
External Dimensions (W x H)	1,230 mm × 1,480 mm
Construction	6 / 16 / 6
Gas filling	Argon
Area related mass	29.6 kg/m²
Special features	-/-

Weighted sound reduction index R_w Spectrum adaptation terms C and C_{tr}



 $R_w(C; C_{tr}) = 33 (-1;-5) dB$

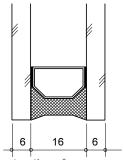
ift Rosenheim 13.12.2016

Dr. Joachim Hessinger, Dipl.-Phys. Head of Testing Department Building Acoustics Markus Schramm, M.Eng., Dipl.-Ing. (FH) Operating Testing Officer Building Acoustics

Basis

EN ISO 10140-1: 2010 +A1: 2012 + A2:2014 EN ISO 10140-2 : 2010 EN ISO 717-1 : 2013

Representation



Instructions for use

This test report serves to demonstrate the airborne sound insulation of a building component.

Applicable for Germany. Weighted sound reduction index $R_{\rm w}$ can be used for evaluation of sound insulation of windows according to DIN 4109-35:2016.

Validity

The data and results given relate solely to the tested and described specimen.

Testing the sound insulation does not allow any statement to be made on further characteristics of the present construction regarding performance and quality.

Notes on publication

The ift-Guidance Sheet "Conditions and Guidance for the Use of ift Test Documents" applies. The cover sheet can be used as abstract.

Contents

The test report contains a total of 7 pages:

- 1 Object
- 2 Procedure
- 3 Detailed results
- 4 Instructions for use Data sheet (1 page)





Evidence of Performance Page 2 of 7

Airborne sound insulation of building components
Test Report 16-003401-PR01 (PB 8-H01-04-en-01) dated 13.12.2016

Client SAINT-GOBAIN POLSKA Sp. z.o.o.

Oddzial GLASSOLUTIONS, 42-530 Dabrowa Górnicza (Poland)



1 Object

1.1 Description of test specimen (All dimensions in mm)

Component Insulating glass unit

Product designation SGG Climaplus (no. 31121426)

External dimensions (W x H) $1,230 \text{ mm} \times 1,480 \text{ mm}$ Visible size (W x H) $1,200 \text{ mm} \times 1,450 \text{ mm}$

Total thickness

On the edge 28.0 mm
In the middle of pane 27.9 mm
Area related mass kg/m² 29.6 kg/m²
Construction 6 / 16 / 6

Pane temperature in °C 20.0°C
Spacers Spacer bar
Material Aluminium
Manufacturer PROFIGLASS

Edge seals Two planes, total width 9 mm

External type Polyurethane
Manufacturer TREMCO
Internal type PIB
Manufacturer FENZI

Edge cover 4mm

Gas filling in cavity According to analysis at **ift**

Type of gas Argon Volume in % 94.0 %

The description is based on inspection of the test specimen at **ift** Laboratory for Building Acoustics. Item designations / numbers as well as material specifications were provided by the client.

1.2 Mounting in test rig

Test rig Window test rig with suppressed flanking transmission acc. to

EN ISO 10140-5: 2010+A1:2014; the test rig includes a 5 cm continuous acoustic break which is sealed in the test opening

with elastic sealant.

Mounting of test specimen Test specimen mounted by ift Laboratory for Building Acoustics

Mounting conditions The unit was fitted at a distance of 5 mm into a wooden frame

of 25 mm x 25 mm cross section. The cavity between test rig

Evidence of Performance Page 3 of 7

Airborne sound insulation of building components
Test Report 16-003401-PR01 (PB 8-H01-04-en-01) dated 13.12.2016

Client SAINT-GOBAIN POLSKA Sp. z.o.o.

Oddział GLASSOLUTIONS, 42-530 Dabrowa Górnicza (Poland)



and glazing beads was completely filled with plastic sealant

type Perennator 2001 S grey.

Mounting position according to EN ISO 10140-1:2010+A1:2012+A2:2014 Annex D

Preparation Storage of the glazing one day before testing in the test rig for

conditioning.

2 Procedure

2.1 Sampling

Sampling The test specimen were selected by the client

Quantity 1

Manufacturer SAINT-GOBAIN POLSKA Sp. z.o.o. Oddzial GLASSOLUTIONS

Manufacturing plant, Site of JAROSZOWIEC

manufacturing

Date of manufacture / 03/11/2016

date of sampling

Production line Linia F
Responsible for sampling Łukasz Biel

Delivery at **ift** 24 November 2016 by the client via forwarding agency

ift Registration Number 42574/8

2.2 Process

Basis

EN ISO 10140-1: 2010 + A1: 2012 + A2: 2014 Acoustics; Laboratory measurement of

sound insulation of building elements - Part 1: Application rules for specific products (ISO 10140-1: 2010+Amd. 1: 2012+

Amd. 2: 2014)

EN ISO 10140-2:2010 Acoustics; Laboratory measurement of sound insulation of

building elements - Part 2: Measurement of airborne sound in-

sulation (ISO 10140-2:2010)

EN ISO 717-1: 2013 Acoustics; Rating of sound insulation in buildings and of build-

ing elements - Part 1: Airborne sound insulation

Corresponds to the national German standard:

DIN EN ISO 10140-1: 2014-09, DIN EN ISO 10140-2:2010-12 and DIN EN ISO 717-1 :

2013-06

Airborne sound insulation of building components Test Report 16-003401-PR01 (PB 8-H01-04-en-01) dated 13.12.2016

SAINT-GOBAIN POLSKA Sp. z.o.o. Client

Oddział GLASSOLUTIONS, 42-530 Dabrowa Górnicza (Poland)



Procedure and scope of measurement are in conformity with the principles of the Working Group of sound insulation testing bodies approved by the national building supervisory authorities in cooperation with the standardization committee NA 005-55-75-AA (subcommittee UA 1 - DIN 4109).

Boundary conditions As required in the standard.

Deviation There are no deviations from the test procedure and/or test

conditions.

Pink noise Test noise

Measuring filter One-third-octave band filter

Measurement limits

The dimensions of the receiving room full fills the recommended Low frequencies

> size for testing in the frequency range from 50 Hz to 80 Hz as ΕN ISO 10140-4:2010 Annex Α (informative).

A moving loudspeaker was used.

Background noise level The background noise level in the receiving room was deter-

> mined during measurement and the receiving room level L2 corrected by calculation as per EN ISO 10140-4: 2010 Clause 4.3.

Maximum sound insulation The maximum sound insulation of the test set-up was at least

15 dB higher than the measured sound reduction index of the

test specimen.

Not corrected by calculation.

Measurement of

reverberation time arithmetical mean: two measurements each of 2 loudspeaker

and 3 microphone positions (a total of 12 independent meas-

urements).

 $A = 0.16 \cdot \frac{V}{T} \text{ m}^2$ Measurement equation A

Measurement of sound level

difference Minimum of 2 loudspeaker positions and rotating microphones.

 $R = L_1 - L_2 + 10 \cdot \lg \frac{S}{\Delta} \text{ in dB}$ Measurement equation R

KEY

Equivalent absorption area in m2

Sound pressure level source room in dB

 L_1 Sound pressure level receiving room in dB

R Sound reduction index in dB

Т Reverberation time in s

V Volume of receiving room in m3

Testing area of the specimen in m²

Airborne sound insulation of building components
Test Report 16-003401-PR01 (PB 8-H01-04-en-01) dated 13.12.2016

Client SAINT-GOBAIN POLSKA Sp. z.o.o.

Oddział GLASSOLUTIONS, 42-530 Dabrowa Górnicza (Poland)



2.3 Test equipment

Device	Туре	Manufacturer
Integrating sound meter	Type Nortronic 840	Norsonic-Tippkemper
Microphone preamplifiers	Type 1201	Norsonic-Tippkemper
Microphone unit	Type 1220	Norsonic-Tippkemper
Calibrator	Type 1251	Norsonic-Tippkemper
Dodecahedron loudspeakers	Type 229, 96 Ohm	Norsonic-Tippkemper
Amplifier	Type 235, 100 W	Norsonic-Tippkemper
Rotating microphone boom	Type 231-N-360	Norsonic-Tippkemper

The **ift** Laboratory for Building Acoustics participates in comparative measurements at the Physikalisch-Technische Bundesanstalt (PTB) in Braunschweig every three years, the last one was in April 2016. The sound level meter used, Series No. 17848, was calibrated by the Dortmund Eichamt (calibration agency) on 12th of March 2015. The calibration is valid until 31st of December 2017. LBME NW (Eichamt Dortmund) complies with the requirements of DIN EN ISO / IEC 17025 regarding to the measurement traceability.

2.4 Testing

Date 8 December 2016
Operating Testing Officer Markus Schramm

3 Detailed results

The values of the measured sound reduction index of the tested Insulating glass unit are plotted as a function of frequency in the annexed data sheet and tabled.

As per EN ISO 717-1 the weighted sound reduction index R_w and the spectrum adaptation terms C and C_{tr} for the frequency range 100 Hz to 3150 Hz obtained by calculation are as follows:

$$R_w (C; C_{tr}) = 33 (-1; -5) dB$$

According to EN ISO 717-1 the following additional spectrum adaptation terms are obtained

$C_{50-3,150} =$	-1 dB	$C_{100-5,000} =$	0 dB	$C_{50-5,000} =$	0 dB
$C_{tr,50-3,150} =$	-5 dB	$C_{tr,100-5,000} =$	-5 dB	$C_{tr,50-5,000} =$	-5 dB

Evidence of Performance Page 6 of 7

Airborne sound insulation of building components
Test Report 16-003401-PR01 (PB 8-H01-04-en-01) dated 13.12.2016

Client SAINT-GOBAIN POLSKA Sp. z.o.o.

Oddzial GLASSOLUTIONS, 42-530 Dabrowa Górnicza (Poland)



4 Instructions for use

4.1 Application for DIN 4109: 2016-07

Basis

DIN 4109-1: 2016-07 Sound insulation in buildings - Part 1: Minimum requirements
DIN 4109-35: 2016-07 Sound insulation in buildings - Part 35: Data for verification of

sound insulation (component catalogue) - Elements, windows,

doors, curtain walling

DIN EN 14351-1:2010-08 Windows and doors - Product standard, Performance character-

istics - Part 1: Windows and external pedestrian doorsets without resistance to fire and/or smoke leakage characteristics

Weighted sound reduction index R_w as given in section 3 can be used for evaluation of sound insulation of windows and doors together with tables in DIN 4109-35 or DIN EN 14351-1. R_w refers to $R_{w.GLAS}$ in table 1 of DIN 4109-35 resp. to $R_{w.Verglasung}$ in table 5 of DIN 4109-35.

4.2 Uncertainty of measurement, single number ratings in $^{1}/_{10}$ dB

Basis

EN ISO 12999-1: 2014 Acoustics; Determination and application of measurement un-

certainties in building acoustics, part 1: sound insulation

(ISO 12999-1: 2014)

The resulting weighted sound reduction index (in $^{1}/_{10}$ dB with measurement uncertainty), determined on the basis of EN ISO 717-1:2013-06 is:

$$R_w = 33.3 \text{ dB} \pm 1.2 \text{ dB}$$

The specified measurement uncertainty is the average standard deviation of laboratory measurements (standard measurement uncertainty σ_R for measurement situation A: Characterisation of a building component by laboratory measurements as per EN ISO 12999-1: 2014, Table 3 σ_R = 1.2 dB).

The product declaration for CE marking must use the integral value of the sound reduction index and the spectrum adaptation terms as given in section 3,

$$R_w (C; C_{tr}) = 33 (-1; -5) dB$$

ift RosenheimLaboratory for Building Acoustics13.12.2016

Sound reduction index according to ISO 10140 - 2

Laboratory measurements of airborne sound insulation of building elements

Client: SAINT-GOBAIN POLSKA Sp. z.o.o.

Oddzial GLASSOLUTIONS, 42-530 Dabrowa Górnicza

(Poland)

Product designation SGG Climaplus (no. 31121426)



Design of test specimen

Insulating glass unit

External dimensions 1,230 mm × 1,480 mm

Pane configuration 6 / 16 / 6
Gas filling in cavity Argon
Area related mass 29.6 kg/m²
Pane temperature 20.0°C

Test date 8 December 2016

Test surface S $1.25 \text{ m} \times 1.50 \text{ m} = 1.88 \text{ m}^2$ Test rig as per EN ISO 10140-5 Partition wall Double-leaf concrete wall

Test noise pink noise

Volumes of test rooms $V_S = 109.9 \text{ m}^3$

 $V_R^{\circ} = 101.3 \text{ m}^3$

Maximum sound reduction index

 $R_{w,max}$ = 62 dB (related to test surface)

Mounting conditions

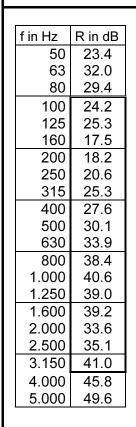
Glass mounted in test opening and held on both sides by glazing beads (25 mm × 25 mm); gap between test rig, glazing and glazing beads was

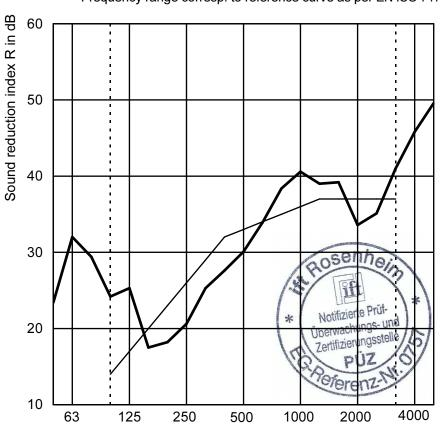
completely filled with plastic sealant Climate in test rooms 20 °C / 44 % RH

Static air pressure 979 hPa

Shifted reference curve Measurement curve

Frequency range corresp. to reference curve as per EN ISO 717-1





Rating according to EN ISO 717-1 (in third-octave bands):

 R_w (C;C_{tr}) = 33 (-1;-5) dB $C_{50-3.150}$ = -1 dB; $C_{100-5.000}$ = 0 dB; $C_{50-5.000}$ = 0 dB

 $C_{tr.50-3.150} = -5 dB; C_{tr.100-5.000} = -5 dB; C_{tr.50-5.000} = -5 dB$

Test report No.: 16-003401-PR01 (PB 8-H01-04-en-01)

Page 7 of 7. Data Sheet No. 8

ift Rosenheim

Laboratory for Building Acoustics

13. December 2016

M.Eng.; Dipl. Ing. (FH) Mr. Markus Schramm

Frequency f in Hz

Operating Testing Officer